Remote Competition and Small Business Loans: Evidence from SBA Lending

Wenhua Di

Nathaniel Pattison Federal Reserve Bank of Dallas Southern Methodist University

Disclaimer. The views in this paper are those of the authors and do not necessarily represent those of the Federal Reserve Banks or the Federal Reserve System.

September 28, 2018

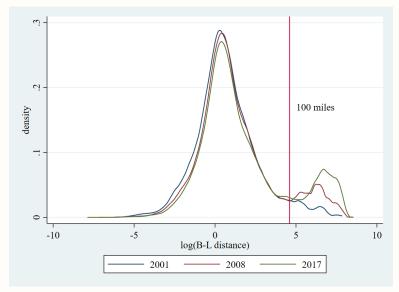
Distance in Small Business Lending

- Traditionally, small business is local
 - Asymmetric information
 - Relationship lending
- Distances have increased over last 20 years
 - Technological improvements
 - At the extreme, remote lenders
- What is the impact of remote lenders on total credit?
 - Credit deepening \implies increase total lending
 - Cream skimming \implies (potentially) decrease total lending
 - Growing the market vs. substitution from incumbents

The Impact of Remote Competition on Total Lending?

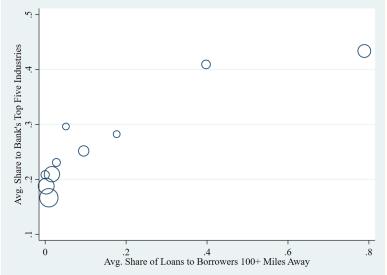
- Setting: SBA 7(a) Lending
 - Government-guaranteed loans provided to small businesses
 - \$25 billion in FY2017
 - Data on all SBA loans from 2001-present
- Case study: the entry of Live Oak Bank
 - Remote lender
 - Largest SBA 7(a) lender (by amount)
- Results:
 - Increases in SBA lending
 - No evidence of declines in lending from incumbents
 - Some evidence of credit to areas with fewer SBA loans

Changes in Borrower-Lender Distance - SBA 7(a) Loans



Distance to the closest branch.

Remote Lenders are More Industry-Specialized



Sample: Banks with more than 50 SBA 7(a) Loans between 2010 and 2017. Each circle represents 10% of SBA banks.

Entry of Live Oak Bank

- Remote lender that began SBA lending in 2007
- Majority of loans to just six industries
- Largest SBA 7(a) lender by volume
 - FY2017 \$1.93 billion in originations, 5.8% of total SBA 7(a)

Live Oak Industries

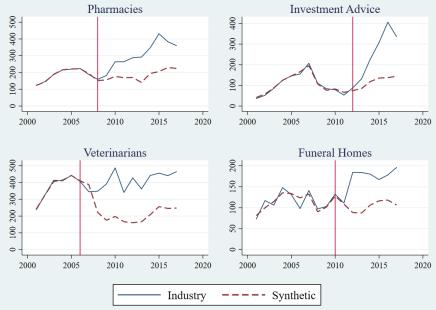
Industry	Live Oak	Live Oak's	Live Oak's
	Loans	Share of Loans	Enter Month
Veterinarians	1,455	0.33	06/2007
Offices of Dentists	1,038	0.12	03/2009
Investment Advice	814	0.58	02/2013
Pharmacies	799	0.30	11/2009
Broilers	520	0.37	04/2014
Funeral Homes	311	0.28	09/2011
Self-Storage	131	0.34	05/2015
Insurance Agencies	105	0.09	11/2015
Breweries	97	0.09	04/2015
Physicians	80	0.02	09/2012
Other	378	0.01	

This table shows the industries (5-digit NAICS codes) where Live Oak Bank has approved loans.

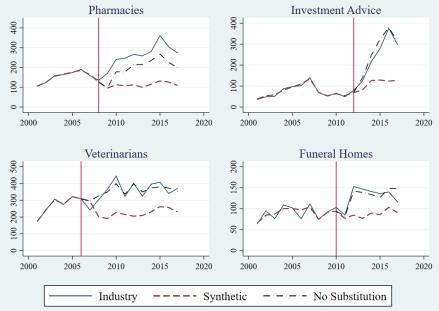
Impact of Entry on Total Lending

- How many loans would have been given if LO did not enter?
 - Compare to similar industries that LO did not enter
 - How to select control industries?
- Choose industries that look similar prior to LO entry
 - Synthetic Control Method Abadie and Gardeazabal (2003), Abadie, Diamond, and Hainmueller (2010)
- Construct a "synthetic control" comparison industry

Annual SBA 7(a) Loans - Matched



Was there Substitution from Incumbents?



Who are the New Borrowers?

- Are remote lenders expanding program access geographically?
- Access to SBA program varies with proximity to physical branches (Brown and Earle, 2017)

Who are the New Borrowers?

- Are remote lenders expanding program access geographically?
- Access to SBA program varies with proximity to physical branches (Brown and Earle, 2017)
- Partial role for geography
- Remote borrowers farther from physical SBA branches
- Remote market share is larger in areas with
 - Fewer bank branches per capita
 - Fewer pre-entry SBA loans per capita (2000-2008)

Summary of Results

- Case study of the impact of remote competition
 - Total SBA loans increased after entry of large remote lender
 - No evidence of substitution from existing SBA lenders
- Who are the new borrowers?
 - Partial role for geography
 - Caveat: We only observe SBA lending
 - SBA "credit elsewhere" test may limit outside option
- Impact of remote lenders on SBA program
 - Increase size of the program
 - Change in industry composition
 - Some evidence of geographic expansion of program access